

Litter stock, litterfall and nutrients in the Amazonia: defining patterns from last 40 years of scientific research

Estoque e fluxo de serapilheira e nutrientes na Amazônia: definindo padrões dos últimos 40 anos de pesquisa científica

J. I. M. Rodrigues^{1,4}*; W. B. R. Martins^{1,2}; V. P. Oliveira³; M. S. S. Wanzerley⁴; H. F. C. Pacheco¹; F. C. Menezes¹; F. A. Oliveira¹

¹ Graduate Program in Forest Sciences, Federal Rural University of Amazonia, 66077-830, Belém-Pará, Brazil ² Departament of Forestry Engineer, Federal Rural University of Amazonia, 68650-000, Capitão Poço, Pará, Brazil

³ Graduate Program in Tropical Forest Sciences, National Institute of Amazon Research, 69060-062, Manaus,

Amazonas, Brazil

⁴Departament of Environmental Engineering and Renewable Energy, Federal Rural University of Amazonia, 66077-830, Belém-Pará, Brazil

> *juliaisabellarodrigues@gmail.com (Recebido em 07 de dezembro de 2022; aceito em 04 de julho de 2023)

Nutrient cycling, guaranteed by the decomposition of litter, stands out as an essential process for maintaining Amazonian ecosystems. Studies on the litter layer on the soil surface are indispensable, primarily because they help provide information about functional and structural aspects of the ecosystem. Therefore, to define parameters related to the storage and production of litter and nutrients in Amazonia, we conducted a qualitative and quantitative analysis of articles in academic publications developed in Amazonia in the last 40 years (1980- 2019). We identified 83 articles, with the majority (85.39%) developed in Brazil. We found that 67% of these studies were related to the litterfall method and only 11.24% were related to both collection methods (litter stock and litterfall). The litter stock ranged from 4.94 \pm 2.07 Mg ha⁻¹ to 11.05 \pm 4.67 Mg ha⁻¹ for Agroforestry Systems (AFS) and Mixed Plantation (MIP), respectively. While litterfall ranged from 2.09 \pm 1.14 Mg ha⁻¹ year⁻¹ to 9.01 \pm 6.09 Mg ha⁻¹ year⁻¹ for pasture ecosystems (PAS) and AFS. The litter nutrients in Amazonia follow the following decreasing order: N>Ca>K>Mg>P. Our results indicate the need for more attention and investment in Amazonian forest research, so that more studies on the subject may be developed, especially those focusing on ecological restoration.

Keywords: bibliometric analysis, biogeochemical cycle, litter dynamics.

A ciclagem de nutrientes, garantida pela decomposição da serapilheira, destaca-se como um processo essencial para a manutenção dos ecossistemas amazônicos. Estudos sobre a camada de serapilheira na superfície do solo são indispensáveis, principalmente porque ajudam a fornecer informações sobre esses ecossistemas. Portanto, para definir parâmetros relacionados ao estoque e fluxo de serapilheira e nutrientes na Amazônia, realizamos uma análise qualitativa e quantitativa de artigos em publicações acadêmicas desenvolvidas na Amazônia nos últimos 40 anos (1980-2019). Identificamos 83 artigos, sendo a maioria (85,39%) desenvolvida no Brasil. Constatamos que 67% desses estudos estavam relacionados ao método de fluxo e apenas 11,24% deles estavam relacionados a ambos os métodos de coleta (estoque e fluxo de serapilheira). O estoque de serapilheira variou de 4,94 \pm 2,07 Mg ha⁻¹ a 11,05 \pm 4,67 Mg ha⁻¹ para Sistemas Agroflorestais (AFS) e Plantio Misto (MIP), respectivamente. Enquanto a serapilheira variou de 2,09 \pm 1,14 Mg ha⁻¹ ano⁻¹ a 9,01 \pm 6,09 Mg ha⁻¹ ano⁻¹ para ecossistemas de pastagem (PAS) e AFS. Os nutrientes da serapilheira na Amazônia seguem a seguinte ordem decrescente: N>Ca>K>Mg>P. Nossos resultados indicam a necessidade de maior atenção e investimento nas pesquisas florestais amazônicas, para que mais estudos sobre o assunto possam ser desenvolvidos, principalmente aqueles com foco na restauração ecológica.

Palavras-chave: análise bibliométrica, ciclo biogeoquímico, dinâmica de serapilheira.

1. INTRODUCTION

Amazonia biome includes nine countries (Brazil, Bolivia, Colombia, Ecuador, Guyana, French Guiana, Peru, Suriname, and Venezuela). It is recognized for its extensive territory, especially because it includes a large part of the planet's biodiversity, besides having a significant socio-environmental and economic importance [1-3]. Among the economic activities developed

in the region, mining and agriculture stand out. Gold, copper, and oil contribute over 50% of Peru's and Bolivia's exports. In Venezuela and Ecuador, the economy relies on oil exploration [4, 5]. In Brazil, agriculture started to play a more significant role in the economy of Amazonia from the 17th century onwards, when the Brazilian government created tax incentives for cocoa, sugar cane, and tobacco cultivation [6]. In Colombia, besides these activities, the economy is complemented by fishing [7]. In Suriname, agriculture played a crucial role in colonization, and today, the country possesses substantial energy potential through its mineral and hydrocarbon reserves [8].

Although these activities are essential for the economy, they cause significant, and in some cases, irreversible environmental damage to the Amazonian rainforest. The suppression of vegetation, which is a necessary process for the development of such economic practices, is responsible for chasing fauna away, causing soil loss, and above all, interrupting the hydrological and biogeochemical cycles [9]. The impact caused by forest loss in Amazonia is even more evident due to the nutritional limitations of its soils, which depend on the decomposition of forest residue layer found on the ground for nutrient cycling [10]. This layer, known as the litter layer, is made of leaves, branches, fruit, flowers, seeds, animal waste [11, 12] and it is responsible for the maintenance of the forest's ecosystems, acting as a biogeochemical matrix [13-15] returning essential elements to the soil, and consequently, to the vegetation.

The litter layer also functions as a mechanical barrier against weathering, making it a fundamental factor for the survival of Amazonia. That is because in addition to the nutritional limitation of the soil, the constant high rainfall levels cause intense soil loss due to erosion and leaching [16]. In addition, the litter layer enables water retention, providing ideal conditions for the reproduction of edaphic fauna, consequently improving physical and biological characteristics of soil [15, 17, 18]. Thus, due to all these attributes, the litter layer is considered an indicator of efficient forest restoration, facilitating periodical monitoring of ecosystems in the succession process, especially those where the exploration of natural resources increases constantly [17, 19, 20]. It is also considered a technique for preventing forest fires because its quantification makes it possible to estimate the dynamics of combustible materials in a given ecosystem [21].

Both the litterfall and the litter stock are influenced by biotic factors (i.e., the phenology of the species and the function of the edaphic fauna) [22] and abiotic (i.e., temperature and water availability) [23] factors. Therefore, to study the subject different methods for litterfall and litter stock qualification and quantification are necessary. For litterfall, it is customary to measure all organic material deposited in suspended collectors during a determined period [24-26]. In litter stock, only soil's organic material is quantified, with the support of a metallic collecting trap [17, 25]. After the collection process, it is necessary to estimate the dry mass of the whole material but for that, it is necessary to take the litter samples to an oven with air circulation and weight each sample individually in an analytical balance. Some studies also separate the litterfall and litter stock into fractions (i.e., leaves, branches, and reproductive material) to determine how much each fraction contributes to the litterfall and litter stock in general [21, 27, 28]. Others also analyze the quality based on the contents of its chemical elements to improve soil fertility [29, 30].

Litterfall and litter stock can be used to compare ecosystems [20, 25, 31]. However, one of the biggest obstacles of the existing studies on the subject is the absence of litter sampling and quantification patterns. Although megagram per hectare (Mg ha⁻¹) is the international litter measurement unit, many studies still use other units [27, 32], which makes it harder to match the results. Knowing the patterns of litterfall and litter stock, as well as its nutrients in different ecosystems in Amazonia, will help to strengthen the evaluations of these parameters for successful forest restoration of anthropized and degraded areas. That is because the litter layer is an efficient indicator, and the comparison between these reference values with the ones found during ecosystem monitoring undergoing ecological restoration is essential for a project to be successful.

An alternative to investigating this problem is to use bibliometrics, which is an effective method to quantify scientific research output on a specific subject. It enables us to identify trends and establish patterns within the chosen area [33]. This technique is used worldwide and frequently appears in the environmental field [33-36]. Therefore, this article intends to answer the following questions: Q1) Is there a pattern of the scientific production throughout the years?; Q2)

How does the distribution of the scientific production on litterfall and litter stock happen in Amazonian countries? And Q3) What is the variation in mean litterfall and stocks of litter and macronutrients in each Amazonian ecosystem already studied? Our hypotheses are the following ones: H1) Considering that national and foreign incentives and donations for scientific research have increased in Amazonia over the years, then scientific production tends to increase over time; H2) As more than 60% of Amazonia is in Brazilian territory, then we hope there is a higher amount of scientific publications in this country than in other countries; and H3) Higher floristic diversity and higher ecological processes balance, observed in the primary and secondary forest ecosystems. In this scenario, our purpose is to qualify and quantify the scientific papers on litterfall and litter stock produced in Amazonia in the last 40 years (1980-2019).

2. MATERIAL AND METHODS

2.1. Data collection

We carried out a qualitative and quantitative review of the scientific articles published from January 1980 to December 2019. In this review, we used the following platforms: a) "Wiley Online Library (<u>https://onlinelibrary.wiley.com/</u>)"; b) "Google Scholar (<u>https://scholar.google.com.br/?hl=pt</u>)"; c) "ScienceDirect (<u>https://www.sciencedirect.com/</u>)"; d) "Springer Link (<u>https://link.springer.com/</u>)"; e) "SciElo (<u>https://scielo.org/</u>)" and f) "JSTOR (<u>https://www.jstor.org/</u>) (Figure 1). In these platforms, we searched for the following keywords: "litter or litterfall" and "Amazon or Amazonia" in Portuguese, English, and Spanish, choosing papers about litter storage and production that were developed in Amazonia.

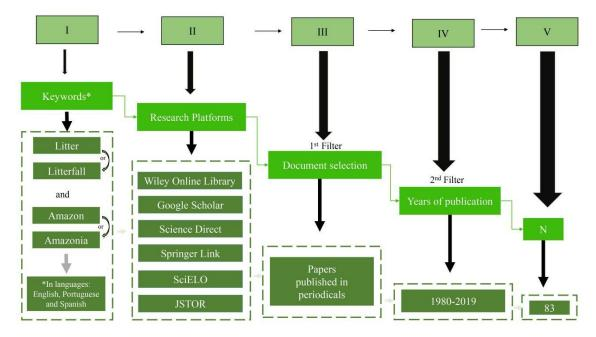


Figure 1: Proceedings established to run the bibliometric analysis of the scientific articles on litterfall and litter stock in the Amazonia biome, published between January 1980 and December 2019. N=total amount.

To facilitate the comparison between ecosystems, after reading the articles we extracted and grouped different nomenclatures which had the same meaning, such as: Primary forest – PRF (including: "primary forest", "native forest", "primary woods", "native woods"); Secondary forest – SCF (including: "secondary forest", "capoeira", "post regeneration forest", "natural

fallow"); Alluvial forest – ALF (including: "Igapo", "Floodplain", "Mangrove", "Flooded forest"); Pasture – PAS (including: "Pasture", including variations such as: "Degraded pasture" and "Pasture dominated by other plant species") and Agroforestry System – AFS (including: "Agroforestry system", "Consortium between agricultural and arboreal species"; "Silvicultural system", "Silvopastoral system" and "Agrosilvopastoral system"); as for the consortium systems which were not classified as AFS's, these were classified as Mixed plantation – MIP (including: "Mixed cultures", "Planting of natives species seedlings", "Mixed Planting", "Planting of arboreal species") and Monospecific planting – MOP (including: "Monoculture", "Monospecific planting", "Single-species planting").

2.2. Data analysis

We performed the qualitative and quantitative analysis using the following variables: a) number of published articles per year; b) number of articles per country; c) collection methods of litterfall and litter stock; d) shape of the traps used to collect the material; e) number of fractions into which the litterfall was divided; f) average quantity of litter storage and litter production in Amazonian ecosystems; and h) average quantity of macronutrient storage and production in Amazonian ecosystems. To answer the first question, the total amount of articles was grouped in an interval of 5 years (1980-1984, 1985-1989, 1990-1994, 1995-1999, 2000-2004, 2010-2014, 2015-2019). The number of articles per country will answer the second question, about the publication distribution. For the third question, we extracted the average of litter and nutrients observed in each article, when the authors evaluated them. To create a pattern for the data, the quantities of litterfall dry mass and the nutrient contents, when necessary, were converted to Mg ha⁻¹ and kg ha⁻¹, respectively. We plotted a box plot with these values, where it was possible to observe the interquartile ranges for the variables in each ecosystem.

An analysis of the Hierarchical Cluster was carried out to group the ecosystems, based on their litterfall, litter stock, and nutrient reference values. To accomplish that, we created data patterns to minimize the dimensional differences between the studied variables. Furthermore, we calculated the cophenetic coefficient to evaluate the dendrogram distortion and the reliability of the Euclidian distance applied. To analyze and plot, we used the tools of the statistical software R version 4.0.5 [37] and the packages *ggplot2*, *FactoMineR* and *actoextra*.

3. RESULTS

3.1. Features of the academic papers on litterfall and litter stock

We counted 83 articles published in academic journals. We noticed an irregular distribution along the 40-year analyzed period due to the reduced number of articles published in 1990-1994 and 2010-2014 (Figure 2). We observed a smaller number of published articles in 1980-1984 and 1990-1994, which increased in the interval from 2015-2019. We verified a drop of 66.67% in the number of articles published in 2005-2009 compared with 2010-2014. We also noticed that in 2015-2019 the number of publications was 3.6 times higher than the previous period. From the total amount of articles, most of them were published in Brazil (85.39%), and there were no articles on the subject from Bolivia and French Guiana (Figure 3).

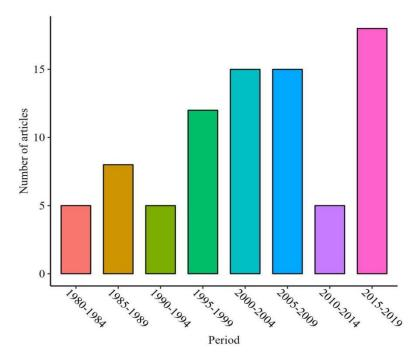


Figure 2: Timeline of published articles on litterfall and litter stock in Amazonia in the last 40 years (1980-2019).

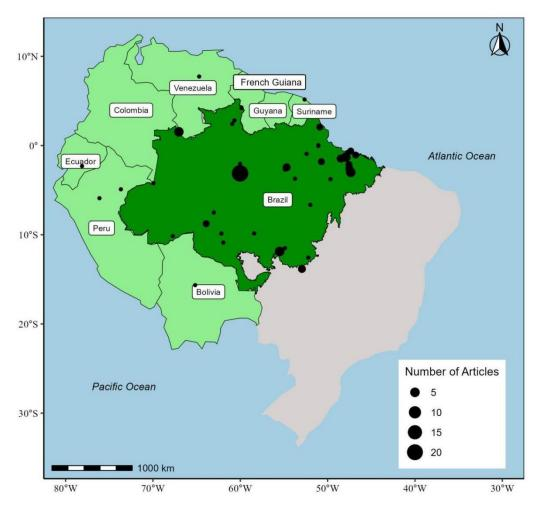


Figure 3: Distribution of published articles on "litterfall and litter stock" in the countries that are part of Amazonia in the last 40 years (1980-2019).

3.2. Litter production and litter stock in Amazonia

Most of the articles (n = 60) had litterfall as parameter of research, whereas 23 of them evaluated litter stock. Only 11 articles evaluated both litter stock and litterfall. When related to the litter collectors, different shapes were used in the development of the articles we found in our search, with the square-shaped collector (Figure 4a and d) being the most prevalent one to quantify litter stock and litterfall. The rectangular (Figure 4b) and circular (Figure 4c) collectors were uncommon and limited to the quantification of litterfall. We observed that in 2017 the "Marimon-Hay" equipment (Figure 4e) was used to collect litter stock; however, it was found in only one of the articles we analyzed (Table 1).

Shape	Number of studies	
	Litterfall	Litter stock
Square	50	22
Rectangular	3	
Circular	3	
Conical	4	
Marimon-Hay Equipament		1

Table 1: Shape of the collectors used to quantify litterfall and litter stock in Amazonia in the last 40 years (1980-2019).

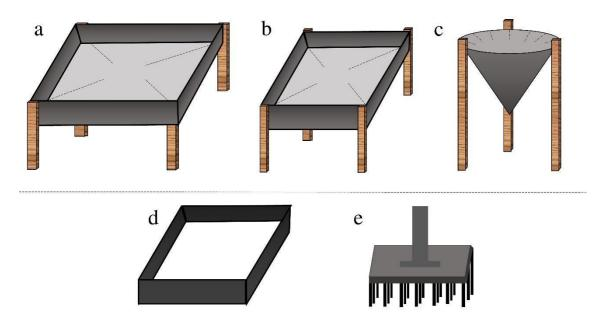
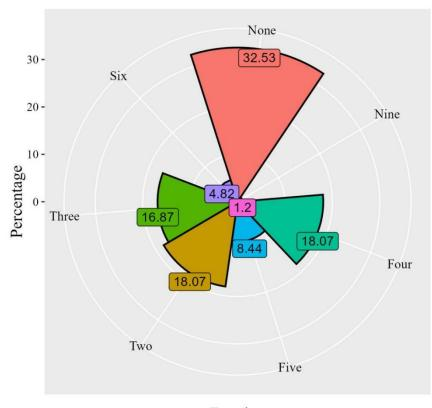


Figure 4: Shape of collectors used to litterfall and litter stock collection in Amazonia in the last 40 years (1980-2019). a = rectangular collector; b and d = square collector; c = conical collector; e = Marimon-Hay equipment.

We realized that most articles did not sort the litter sample into fractions (30.11%). In cases where the litter was sorted, it was usually divided into four fractions (24.73%). The separation into five or more fractions was a minor occurrence (Figure 5).



Fraction

Figure 5: Quantity of fractions into which the litterfall and litter stock was divided in the published articles developed in Amazonia in the last 40 years (1980-2019).

3.3. Litterfall and litter stock in Amazonia

The average litter stock in the ecosystems varied from 4.94 ± 2.07 Mg ha⁻¹ to 11.05 ± 4.67 Mg ha⁻¹, with the lowest result in the Agroforestry System – AFS and the highest in Mixed Plantation – MIP. For SCF, PAS and MIP, the litter stocks averages were 7.11 ± 4.50 Mg ha⁻¹, 7.38 ± 4.17 Mg ha⁻¹ and 11.05 ± 4.67 Mg ha⁻¹, respectively. In the case of litterfall, the average of SCF was 7.18 ± 3.08 Mg ha⁻¹ year⁻¹, while in the PAS and MIP ecosystems, the litterfall was 2.09 ± 1.14 Mg ha⁻¹ year⁻¹ and 6.29 ± 1.14 Mg ha⁻¹ year⁻¹, respectively. For MOP, and AFS, the results were high to litterfall and low to litter stock. As for the Alluvial Forest – ALF ecosystem, we found litterfall results of 8.91 ± 3.84 Mg ha⁻¹ and did not find studies that had quantified litter stock (Figure 6).

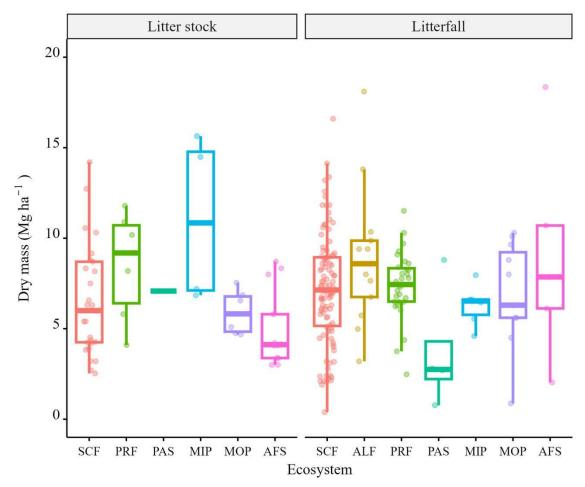


Figure 6: Litterfall and litter stock in Amazonian ecosystems obtained from the average values of works published over 40 years (1980 - 2019). Where: SCF = Secondary Forest; PRF = Primary Forest; PAS = Pasture; MIP = Mixed plantation; MOP = Monospecific planting; AFS = Agroforestry system; ALF = Alluvial Forest.

3.4. Litterfall and litter stock of nutrients in Amazonia

The PAS, MIP, and MOP ecosystems did not present well-defined patterns for some litterfall and litter stock nutrients. In the ALF ecosystem, we did not find studies that quantified litterfall nutrients. For nitrogen content, we observed that in Amazonia, the Primary Forest (PRF) (111.63 \pm 26.64 kg ha⁻¹) and AFS (144.45 \pm 47.47 kg ha⁻¹) presented the higher numbers in litterfall, whereas the higher numbers in litter stock were found in PRF, $(124.20 \pm 51.12 \text{ kg ha}^{-1})$, FSC $(113.73 \pm 103,69 \text{ kg ha}^{-1})$, and MIP $(156.89 \pm 39.12 \text{ Mg ha}^{-1})$ (Figure 7). For phosphorus, the higher litter stock numbers occurred in MOP $(4.46 \pm 1.60 \text{ kg ha}^{-1})$ and the higher litterfall numbers occurred in AFS (6.15 \pm 3.18 kg ha⁻¹) (Figure 7b). We noticed the SCF presented low average nutrient numbers for litter stock (5.25 ± 5.70 kg ha⁻¹), especially regarding potassium (Figure 7c). However, for this very element, the average production number was among the highest (26.41 \pm 33.18 kg ha⁻¹). In Amazonia, the calcium litter stock in MOP and AFS had an average of $35.18 \pm$ 32.90 Mg ha⁻¹ and 56.66 \pm 38.14 kg ha⁻¹, respectively (Figure 7d). To produce this nutrient, we found distinctive patterns for SCF (47.60 \pm 30.98 kg ha⁻¹), PRF (44.67 \pm 37.95 kg ha⁻¹), PAS $(55.08 \pm 30.52 \text{ kg ha}^{-1})$, and MOP $(45.24 \pm 18.16 \text{ kg ha}^{-1})$. For magnesium, we observed a low litter stock in SCF (6.95 \pm 6.48 Mg ha⁻¹) and a high litterfall in MOP (15.83 \pm 2.87 kg ha⁻¹), SCF $(13.52 \pm 5.95 \text{ kg ha}^{-1})$, and PRF $(13.29 \pm 5.85 \text{ kg ha}^{-1})$ (Figure 7e). We did not observe well-defined patterns for sulfur (Figure 7f).

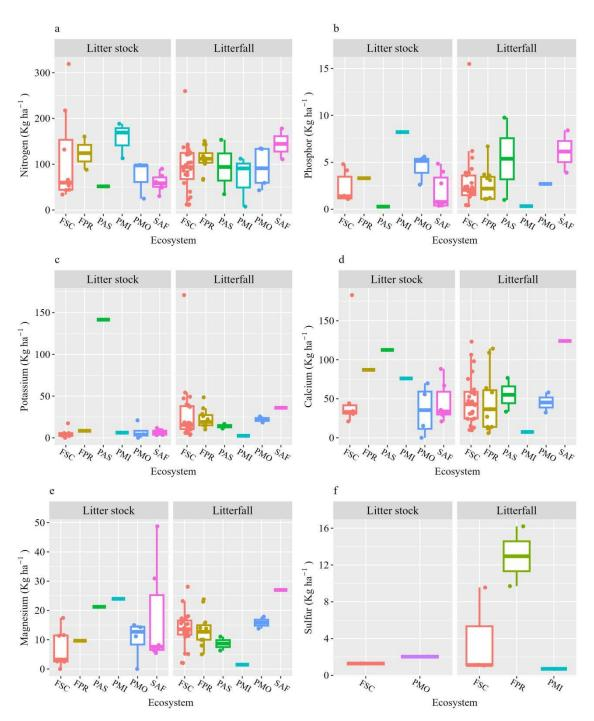


Figure 7: Litterfall and litter stock nutrients in Amazonian ecosystems obtained from the average values of works published over 40 years (1980 - 2019), as indicated by (a) nitrogen, (b) phosphorus, (c) potassium, (d) calcium, (e) magnesium and (f) sulfur. Where: SCF = Secondary Forest; PRF = primary forest; PAS = Pasture; MIP = Mixed Plantation; MOP = monospecific planting; AFS = Agroforestry System.

3.5. Cluster analysis

The cluster analysis showed a satisfactory cophenetic correlation coefficient (0.79), similar to the value usually considered adequate (0.8). Thus, we find that ecosystems are grouped into five groups, of which three are constituted of only one ecosystem, PAS, ALF, and AFS, respectively (Fig 8). The MOP and SCF ecosystems have shown similar characteristics. MIP and PRF are

similar in themselves as to litter stock and to litterfall and to nutrients, therefore, constitute another ecosystem group (Figure 8).

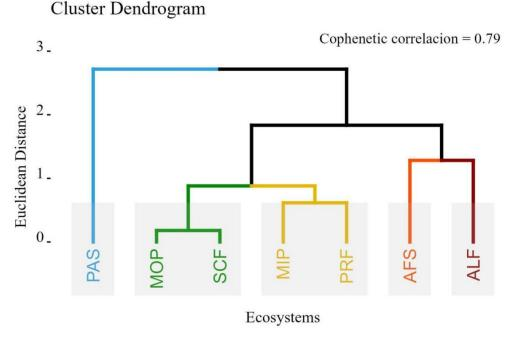


Figure 8: Cluster analysis for different ecosystems as a function of litter stock, litterfall and nutrient content in Amazonia.

4. DISCUSSION

4.1. Features of published scientific work on the litterfall and litter stock

Compared to other bibliometric analyses [38-40], the low number of research articles published in Amazonia, in a 40-year period, reveals the insufficiency of scientific research on the subject. Although Peru, Bolivia, and Ecuador are on the list of countries with the highest deforestation rates from 1990 to 2015 [41], few studies on litter flow and litter have been published in these locations. This data is alarming for local scientific research, as understanding the factors associated with litter deposition can help devise strategies to recover degraded areas, as litter is an indicator of restoration [42-43].

The predominance of publications in Brazil may be explained by the extensive area the Amazonia biome occupies in the country and by the intensive contribution of public institutions to developing research in this area [44]. In this scenario, we can infer that the eventual political, economic, and environmental obstacles in Brazil can reflect immediately in the development of scientific research in Amazonia.

In journals with the largest number of published articles about litterfall and litter stock in Amazonia, we realized that most of them came from universities and institutes for scientific research. Moreover, partnerships with international research centers and the implementation of measures intended to attract foreign resources such as the Amazonia Fund [45] are essential for this work's development. Investment in forestry research contributes significantly to the reduction of deforestation, given the high extension of deforested areas which could be rehabilitated and used for agriculture and the expansion of cattle raising, for example, without the need to deforest new ecosystems [46]. However, it is important to emphasize the time it takes to carry out an experiment, as well as to write an article and submit it to a journal, make the resources destined to forestry research in any given year reverberate in research articles that are published in

subsequent years. As an example, the results of high investments made in 2014 were perceptible only in the interval from 2015-2019 [47].

Due to the weakening and lack of care for public environmental institutions, the increase of deforestation in Amazonia in recent years [48] is notable. The consequences are catastrophic, because, in addition to the loss of biodiversity and the interruption of cycles (e.g., hydrology and carbon) essential for the ecosystem's maintenance, the Amazonian forest becomes increasingly more susceptible to fires [49]. This happens due to the loss of its natural firebreak, that is the dense canopy and high humidity characteristic of primary Amazonian forests [23,50]. The increase in irradiation in the understory brings about a rise in the microclimate, promoting conditions for the spreading of fire [48]. Thus, studies on the litter stock and litterfall in a forest ecosystem are essential to plan fire prevention, given the knowledge regarding the dynamics of this combustible material. Nevertheless, only two found articles discussed the effect of fire on the soil's litter layer [51, 52].

4.2. Litterfall and litter stock in Amazonia

We believe that the preference for studies on litterfall as opposed to studies on litter stock is justified by the observation of information details. That is because, through the periodical analysis of litterfall, one can quantify the dry mass and the nutrients which will be naturally available for the soil in an already known timeframe, besides allowing to identify which biotic and abiotic factors are correlated with the flow of these materials. Concerning litter stock it is not possible to do the same, although both methodologies are significantly important for the comprehension of the forestry ecosystem's behavior, and for this reason, they should be approached simultaneously, as it was conducted in some of the articles [30, 53, 54]. In this case, studies that simultaneously evaluate both litter flux and litter stock are important as they provide a better understanding of functional ecosystem processes, in addition to enabling to estimate the decomposition rate, which is directly related to the availability of nutrients for the soil-plant system and the time required for this to occur [55]. To quantify litterfall or litter stock, one may use collectors of various shapes (Figure 4a, b, and c), yet for both sampling methodologies the square shape is the most common probably due to the practicality of building it and extrapolating its numbers for areas of different sizes (Figure 4d and e).

The uncommon use of rectangular and conical collectors may be justified by the fact that they are harder to install, manufacture, and even move with in the field. On the other hand, although we did not register the use of rectangular collectors in Amazonia, they are the most appropriate ones, because they comprehend the largest spatial variability of the litter stock [56]. However, the knowledge concerning the influence of the collector's shape in litterfall estimates is still limited. For litter stock, in addition to these traditional collectors, an equipment called Marimon-Hay, developed, and patented by Brazilian researchers in 2005, was created to facilitate the collection (Figure 9e). This equipment has "teeth" where the litter stock is fixed and collected [57]. One of its advantages is to decrease the overestimations during the collection process, which happens in traditional collectors when removing the litter stock concurrently with the soil particles. Besides it, this equipment also minimizes the risk of accidents related to venomous animals, such as snakes, scorpions, and spiders, since it prevents the handler from having direct contact with the soil. Despite the benefits of using this equipment, we found that its use is still unusual, with only two reports of case studies.

After the collection in the field, the litterfall or litter stock is divided into fractions such as leaves, branches, and reproductive material. The authors of the study determine the number of fractions and usually differs according to the objective of the research. This division process was absent for most articles (Figure 5) and may be justified by the decrease in time spent in processing the whole material, and above all, by the evaluation of the litterfall or litter stock as a subsidy to explain other variables such as macro and mesofauna [13, 58-60].

4.3. Litterfall, litter stock and, nutrients in Amazonia

Variations in the action of biotic and abiotic factors may explain the difference between Amazonian ecosystems regarding litterfall and litter stock. We believe this happened because the litterfall is generally influenced by pluviometry indexes [13, 58-60], where the hydric stress activates the plant defenses system and increases the litterfall of the hormones which are responsible for leaf abscission [61], as well as altering phenological mechanisms [62]. In the case of secondary forests, the inconstancy of the numbers found for the ecosystems may be related to the stochasticity of the trajectory of ecological succession, which interferes directly with the pattern of litter stock and litterfall [63].

In general terms, the secondary forest ecosystem's structural and functional characteristics recover slowly, and because of that, it needs quick cycling of nutrients causing constant litterfall [64]. It justifies the similar values of litterfall, and litter stock found for these ecosystems. However, in ecosystems that possess a high disturbance degree, such as pasture or young secondary forests, their low density and diversity of species [21], added to edaphic conditions which are restrictive to plant growth, cause a low production as a whole [65]. As the ecological succession advances, the accumulation of biomass is gradually relocated to the shaft [secondary growth] and consequently, the exchange and the storage of nutrients that happens through the precipitation of litterfall tend to find a balance that can be similar or higher than that of a primary forest [66].

For the alluvial forest ecosystems, permanently or periodically flooded, the high litterfall is explained by the constant leaf renovation rate aimed at optimizing the vital functions of plants and is provided by the excess water [27]. The opposite happens in pasture ecosystems, which generally present low litterfall and litter stock, most of which is composed of the ligneous fraction [67, 68]. This contrast was sharpened in the case of the Cluster dendrogram, where ALF and PAS represented different groups. Nonetheless, due to this fraction's high lignin and carbon content, the decomposition and the following nutrient release is slow for these ecosystems. On the other hand, despite the low cycling of nutrients, the litter stock on the soil considerably reduces the impacts of leaching [69].

When related to the forest plantations studied in Amazonia, the AFS is the most productive regarding the biogeochemical matrix because of its greater wealth of species compared to the other ones. However, when comparing it to natural ecosystems, AFS is similar to intersection between Amazonia and Cerrado biomes, characterized by a high mortality rate and, consequently, by the predominance of secondary forests in different succession stages [70] [61]. Thus, the similarity between ecosystems that we were able to ascertain with the Cluster dendrogram can be justified by the low floristic diversity and by the spaced-out canopy, which diminishes the stock and litterfall [71, 72].

As for the MIP, although species diversity is also present, the low production registered is probably because most of the scientific works developed concerning these ecosystems were related to previously degraded areas [20, 25, 28, 73]. As well as the SCF ecosystem, where both present conditions that hinder the development of the plant, even though their soil was prepared in advance. Generally regarding forest planting, conditions that cause nutritional stress are reduced by a process of soil preparation, fertilizing and liming, which are often performed [20]. These techniques have a direct influence on the quality of the litterfall and litter stock, since these ecosystems are the ones that present the higher numbers of produced and stored nutrient content in Amazonia.

The nutritional limitation of Amazonian soils makes nutrient cycling indispensable, especially in ecosystems that have not benefitted from soil preparation. In these cases, the mobility and function the nutrients perform in the plant are essential to determine its content in litter and soil [74]. For example, the plant demands high quantities of nitrogen because this element is linked to its growth [75], making the decomposition of the litter stock the main entry point for this nutrient in the soil [76]. In secondary forests, the remarkable storage of this nutrient in the biogeochemical matrix is derived from the presence of pioneer species which have higher N levels when compared to the species belonging to other ecological groups [76].

As for calcium, its content in Amazonian ecosystems is due to its structural and regulatory function. It is found in large amounts in plants, mainly in the thickest branches, which prevents a fast nutrient retranslocation [77]. Mobility is also a determining factor for magnesium and phosphorus that is due to its high mobility, being retranslocated before leaf abscission and potentializing nutrient use in the plant, thus reducing loss caused by leaching. This is an essential process in Amazonia, especially about phosphorus, since it is the one that most restrict tree growth [78, 79]. Despite the high production levels of this nutrient during the rainy season [20], the decomposition rates in this period are also high, which ensures its fast cycling. In the case of potassium, seasonality interferes considerably in the flow and storage, correlating negatively with rainfall, because it is easily translocated from plant tissues due to its solubility in water [59]. Thus, the high rainfall levels in Amazonia are responsible for the low stock in some nutrients litter layer of the soil, especially in ecosystems with more soil exposure such as forests in the first succession stage, young forest plantations, and pastures.

5. CONCLUSION

In our extensive evaluation, we observed no well-defined pattern regarding the distribution of publications on litter in Amazonia over 40 years. Furthermore, most publications are concentrated in Brazil, lacking representation from other countries within the biome. We found that the average litter stock in Amazonian ecosystems ranges from 4.94 ± 2.07 Mg ha⁻¹ to 11.05 ± 4.67 Mg ha⁻¹. Still, due to the insufficient quantity of scientific articles on litter stock and litterfall in Amazonia, some ecosystems such as pasture, forest plantation, and alluvial forests do not have sufficient data to be considered reference values. Nutrient content in the litter layer of Amazonia was observed in the following descending order: N>Ca>K>Mg>P. Therefore, because of the essential role the litter layer plays in maintaining the Amazonian ecosystems, we recommend intensifying scientific research on this subject.

6. ACKNOWLEDGEMENTS

This study was financed in part by the Coordenação de Aperfeiçoamento de Pessoal de Nível Superior – Brazil (CAPES) – Finance Code 001. CAPES granted a master scholarship to Graduate Program in Forestry Sciences for JIMR (Process 88887.716287/2022-00), HFCP (Process 88887.805686/2023-00) and doctoral scholarship for VPO (Process 88887.644953/2021-00). The Ecosystem and Watershed Management Laboratory of the Federal Rural University of the Amazon was the basis for processing data and samples.

7. REFERENCES

- 1. Ministério do Meio Ambiente (MMA). Amazônia [Internet]; 2020 [cited 2020 Jul 14]. Available from: https://www.mma.gov.br/biomas/amazônia
- dos Santos BA. Recursos minerais da Amazônia. Estud Avançados. 2002 Aug;16(45):123-52. doi: 10.1590/S0103-40142002000200009
- 3. Yared JAG, Brienza Junior S. A atividade florestal e o desenvolvimento da Amazônia. Belém (PA): Embrapa Amazônia Oriental-Outras publicações científicas (ALICE); 1990.
- Barbieri AF, Bilsborrow RE. Dinâmica populacional, uso da terra e geração de renda: Uma análise longitudinal para domicílios rurais na Amazônia equatoriana. Nov Econ. 2009;19(1):67-94. doi: 10.1590/S0103-63512009000100004
- 5. Observatory of Economic Complexity (OEC) [Internet]; 2017 [cited 2020 May 29]. Available from; https://oec.world/
- Prates RC, Bacha CJC. Os processos de desenvolvimento e desmatamento da Amazônia. Econ e Soc. 2011;20(3):60-36. doi: 10.1590/S0104-06182011000300006
- 7. Meisel-Roca A, Bonilla-Mejía L, Sánchez-Jabba AM. Geografía económica de la Amazonia colombiana. Revista del Banco de la Republica. 2013 Oct;86(1032):17-80.

- Carneiro CP, Soares S da S, Lichtenthaler HKRG. Relações Brasil-Suriname: fronteira, garimpo e imigração no século XXI. Rev Eletrônica Humanidades do Curso Ciências Sociais da UNIFAP. 2020;13(2):305-20. doi: 10.18468/pracs.2020v13n2.p305-320
- Guan Y, Zhou W, Bai Z, Cao Y, Huang Y, Huang H. Soil nutrient variations among different land use types after reclamation in the Pingshuo opencast coal mine on the Loess Plateau, China. CATENA. 2020 May;188(June 2019):104427. doi: 10.1016/j.catena.2019.104427
- Damaceno JBD, da Silva WG, Lima HN, Falcão NPS, Padilha FJ, da Costa Junior AB, et al. Physical, chemical, morphological and mineralogical characterization surface and subsurface in hydromorphic and non-hydromorphic soil of the Central Amazon. J Agric Sci. 2020 Mar 15;12(4):245-61. Available from: http://www.ccsenet.org/journal/index.php/jas/article/view/0/42224
- 11. Kimmins JP. Biogeochemistry. In: Macmillan, editor. Forest Ecology. 6th ed. Minnesota; 1987. p. 68-128.
- 12. Odum EP, Barrett GW. Fundamentals of Ecology. Philadelphia (US): Saunders; 1971.
- Almeida AMSD, Oliveira FA, Vasconcelos SS, Guimarães JRS, Tostes LCL, Costa JVTA. Litter flux in a successional forest ecosystem under nutrient manipulation in Eastern Amazon. Brazilian J Dev. 2019;5(12):30623-41. doi: 10.34117/bjdv5n12-178
- Dincher M, Calvaruso C, Turpault MP. Major element residence times in humus from a beech forest: The role of element forms and recycling. Soil Biol Biochem. 2020;141:107674. doi: 10.1016/j.soilbio.2019.107674
- Vivanco L, Austin AT. The importance of macro- and micro-nutrients over climate for leaf litter decomposition and nutrient release in Patagonian temperate forests. For Ecol Manage. 2019 Jun;441:144-54. doi: 10.1016/j.foreco.2019.03.019
- Matschullat J, Martins GC, Enzweiler J, von Fromm SF, van Leeuwen J, de Lima RMB, et al. What influences upland soil chemistry in the Amazon basin, Brazil? Major, minor and trace elements in the upper rhizosphere. J Geochemical Explor. 2020;211:106433. doi: 10.1016/j.gexpl0.2019.106433
- 17. Bomfim B, Silva LCR, Pereira RS, Gatto A, Emmert F, Higuchi N. Litter and soil biogeochemical parameters as indicators of sustainable logging in Central Amazonia. Sci Total Environ. 2020 Apr;714:1-9. Available from: doi: 10.1016/j.scitotenv.2020.136780
- Desie E, Vancampenhout K, Nyssen B, van den Berg L, Weijters M, van Duinen GJ, et al. Litter quality and the law of the most limiting: Opportunities for restoring nutrient cycles in acidified forest soils. Sci Total Environ. 2020;699:134383. doi: 10.1016/j.scitotenv.2019.134383
- Caldeira MVW, Godinho TO, Moreira FL, Campanharo ÍF, Castro KC, de Mendonça AR, et al. Litter as an ecological indicator of forest restoration processes in a dense ombrophylous Lowland Forest. Floresta e Ambient. 2019;26(1):1-11. doi: 10.1590/2179-8087.041118
- 20. Martins WBR, Ferreira GC, Souza FP, Dionísio LFS, Oliveira FA. Deposição de serapilheira e nutrientes em áreas de mineração submetidas a métodos de restauração florestal em Paragominas, Pará. Floresta. 2018;48(1):37-8. doi: 10.5380/rf.v48i1.49288
- Almeida EJ, Luizão F, Rodrigues DJ. Litterfall production in intact and selectively logged forests in southern of Amazonia as a function of basal area of vegetation and plant density. Acta Amaz. 2015;45(2):157-66. doi: 10.1590/1809-4392201402543
- 22. Bahru T, Ding Y. Effect of stand density, canopy leaf area index and growth variables on Dendrocalamus brandisii (Munro) Kurz litter production at Simao District of Yunnan Province, southwestern China. Glob Ecol Conserv. 2020 Sep;23:1-17. doi: 10.1016/j.gecco.2020.e01051
- da Silva SS, Fearnside PM, Graça PMLA, Brown IF, Alencar A, de Melo AWF. Dynamics of forest fires in the southwestern Amazon. For Ecol Manage. 2018;424(May):312-22. doi: 10.1016/j.foreco.2018.04.041
- Costa CP, Costa SC, Cunha CN. Comparação da produção de serapilheira e fenologia em dois macrohabitat florestais no Pantanal, Mato Grosso, Brasil. Biodiversidade Bras. 2019;9(2):97-110. doi: 10.37002/biodiversidadebrasileira.v9i2.916
- Martins WBR, Vale RL, Ferreira GC, de Andrade VMS, Dionísio LFS, Rodrigues RP, et al. Litterfall, litter stock and water holding capacity in post-mining forest restoration ecosystems, Eastern Amazon. Rev Bras Ciências Agrárias - Brazilian J Agric Sci. 2018 Sep 30;13(3):1-9. doi: 10.5039/agraria.v13i3a5546
- 26. Queiroz MG, da Silva TGF, Zolnier S, de Souza CAA, de Souza LSB, Neto S, et al. Seasonal patterns of deposition litterfall in a seasonal dry tropical forest. Agric For Meteorol. 2019;279(September 2018):107712. doi: 10.1016/j.agrformet.2019.107712
- Camargo M, Giarrizzo T, Jesus A. Effect of seasonal flooding cycle on litterfall production in alluvial rainforest on the middle Xingu River (Amazon basin, Brazil). Brazilian J Biol. 2015 Aug;75(3 suppl 1):2506. doi: 10.1590/1519-6984.00514BM

- 28. Correia RG, Martins WBR, Oliveira FA, Dionisio LFS, Neves RLP, Batista TFV. Production and decomposition of litter in different mahogany (Swietenia macrophylla King) cropping systems. Rev Ciência da Madeira RCM. 2018;9(2):103-10.
- Dantas MAF, Bona K, Vieira TB, Mews HA. Assessing the fine-scale effects of bamboo dominance on litter dynamics in an Amazonian forest. For Ecol Manage. 2020;474:118391. doi: 10.1016/j.foreco.2020.118391
- Freire GAP, Ventura DJ, Fotopoulos IG, Rosa DM, Aguiar RG, de Araújo AC. Dinâmica de serapilheira em uma área de floresta de terra firme, Amazônia Ocidental. Nativa. 2020;8(3):323-8. doi: 10.31413/nativa.v8i3.9155
- Costa BC, Suzuki PM, Martins WBR, Andrade VMS, Oliveira FA. Dinâmica da massa seca e propriedades químicas da liteira em Virola surinamensis e floresta sucessional na Amazônia oriental. Rev Verde Agroecol e Desenvolv Sustentável. 2017 May 22;12(1):23-8. doi: 10.18378/rvads.v12i1.4407
- Rowland L, da Costa ACL, Oliveira AAR, Almeida SS, Ferreira LV, Malhi Y, et al. Shock and stabilisation following long-term drought in tropical forest from 15 years of litterfall dynamics. J Ecol. 2018;106(4):1673-82. doi: 10.1111/1365-2745.12931
- Chàfer M, Cabeza LF, Pisello AL, Tan CL, Wong NH. Trends and gaps in global research of greenery systems through a bibliometric analysis. Sustain Cities Soc. 2020;(October):102608. doi: 10.1016/j.scs.2020.102608
- David TM, Rizol PMSR, Machado MAG, Buccieri GP. Future research tendencies for solar energy management using a bibliometric analysis, 2000–2019. Heliyon. 2020;6(7):e04452. doi: 10.1016/j.heliyon.2020.e04452
- Martins WBR, Lima MDR, Barros UO, Amorim LSV-B, Oliveira FA, Schwartz G. Ecological methods and indicators for recovering and monitoring ecosystems after mining: A global literature review. Ecol Eng. 2020 Feb;145(December 2019):105707. doi: 10.1016/j.ecoleng.2019.105707
- Rodrigues JIM, do Amaral LFF, Martins WBR, dos Santos Junior HB, Amorim LSV-B, Rangel-Vasconcelos LGT. Aporte e estoque de serapilheira no Brasil: uma análise bibliométrica da produção científica de 2008 a 2019. Sci Plena. 2021 Jul 22;17(6):1-19. doi: 10.14808/sci.plena.2021.06730
- 37. R Development Core Team. R: A Language and Environment for Statistical Computing. R Foundation for Statistical Computing. Viena, Austria; 2021. p. v. 4.0.5.
- Li W, Zhao Y. Bibliometric analysis of global environmental assessment research in a 20-year period. Environ Impact Assess Rev. 2015 Jan;50:158-66. doi: 10.1016/j.eiar.2014.09.012
- Mao G, Huang N, Chen L, Wang H. Research on biomass energy and environment from the past to the future: A bibliometric analysis. Sci Total Environ. 2018 Sep;635:1081-90. doi: 10.1016/j.scitotenv.2018.04.173
- Huang L, Zhou M, Lv J, Chen K. Trends in global research in forest carbon sequestration: A bibliometric analysis. J Clean Prod. 2020 Apr;252:119908. doi: 10.1016/j.jclepro.2019.119908
- 41. Morales-Hidalgo D, Oswalt SN, Somanathan E. Status and trends in global primary forest, protected areas, and areas designated for conservation of biodiversity from the Global Forest Resources Assessment 2015. For Ecol Manage. 2015;352:68-77. doi: 10.1016/j.foreco.2015.06.011
- Zhang X, Wang L, Zhou W, Hu W, Hu J, Hu M. Changes in litter traits induced by vegetation restoration accelerate litter decomposition in Robinia pseudoacacia plantations. L Degrad Dev. 2022 Jan 15;33(1):179-92. doi: 10.1002/ldr.4136
- 43. Caldeira MVW, Godinho TO, Moreira FL, Campanharo ÍF, Castro KC, de Mendonça AR, et al. Litter as an ecological indicator of forest restoration processes in a dense ombrophylous lowland forest. Floresta e Ambient. 2019;26(1):1-11. doi: 10.1590/2179-8087.041118
- 44. Thomé MTC, Haddad CFB. Brazil's biodiversity researchers need help. Science. 2019;364(6446):1144-5. doi: 10.1126/science.aax9478
- 45. Fundo Amazônia. Relatório de atividades 2019; 2019. p. 204. Available from: http://www.fundoama zonia.gov.br/export/sites/default/pt/.galleries/documentos/rafa/RAFA_2019_port.pdf
- 46. Stabile MCC, Guimarães AL, Silva DS, Ribeiro V, Macedo MN, Coe MT, et al. Solving Brazil's land use puzzle: Increasing production and slowing Amazon deforestation. Land use policy. 2020;91(May):104362. doi: 10.1016/j.landusepol.2019.104362
- 47. Cross D, Thomson S, Sinclair A. Research in Brazil. A report for CAPES by Clarivate Analytics. Brazil: Clarivate Analytics; 2018.
- Brando P, Macedo M, Silvério D, Rattis L, Paolucci L, Alencar A, et al. Amazon wildfires: Scenes from a foreseeable disaster. Flora Morphol Distrib Funct Ecol Plants. 2020;268(May):151609. doi: 10.1016/j.flora.2020.151609

- 49. Morello TF, Ramos RM, Anderson LO, Owen N, Rosan TM, Steil L. Predicting fires for policy making: Improving accuracy of fire brigade allocation in the Brazilian Amazon. Ecol Econ. 2020 Mar;169(August 2018):106501. doi: 10.1016/j.ecolecon.2019.106501
- 50. Andrade DFC, Ruschel AR, Schwartz G, de Carvalho JOP, Humphries S, Gama JRV. Forest resilience to fire in eastern Amazon depends on the intensity of pre-fire disturbance. For Ecol Manage. 2020;472(June):118258. doi: 10.1016/j.foreco.2020.118258
- Kauffman JB, Uhl C, Cummings DL. Fire in the Venezuelan Amazon 1: Fuel biomass and fire chemistry in the evergreen rainforest of Venezuela. Oikos. 1988;53(2):167-75. doi: 10.2307/3566059
- 52. Silveira JM, Barlow J, Andrade RB, Mestre LAM, Lacau S, Cochrane MA. Responses of leaf-litter ant communities to tropical forest wildfires vary with season. J Trop Ecol. 2012;28(5):515-8. doi: 10.1017/S026646741200051X
- Mesquita RDCG, W. Workman S, Neely CL. Slow litter decomposition in a Cecropia-dominated secondary forest of Central Amazonia. Soil Biol Biochem. 1997;30(2):167-75. doi: 10.1016/S0038-0717(97)00105-3
- Peixoto KS, Marimon-Junior BH, Cavalheiro KA, Silva NA, das Neves EC, Freitag R, et al. Assessing the effects of rainfall reduction on litterfall and the litter layer in phytophysiognomies of the Amazonia–Cerrado transition. Rev Bras Bot. 2018;41(3):589-600. doi: 10.1007/s40415-018-0443-2
- 55. Scoriza RN, Pereira MG, Pereira GHA, Machado DL, Silva EMR. Métodos para coleta e análise de serrapilheira aplicados à ciclagem de nutrientes. Floresta e Ambient. 2012;2(2):01-18.
- 56. Lorentz LH, Vogel HLM, Boligon AA, Pereira CA, Pereira MA. Tamanho e forma da unidade amostral para quantificação da serapilheira em fragmento de floresta estacional subtropical. Rev Árvore. 2015 Jun;39(3):513-21. doi: 10.1590/0100-67622015000300012
- Marimon-Junior BH, Hay JD. A new instrument for measurement and collection of quantitative samples of the litter layer in forests. For Ecol Manage. 2008;255(7):2244-50. doi: 10.1016/j.foreco.2008.01.037
- Jiménez EM, Peñuela-Mora MC, Sierra CA, Lloyd J, Phillips OL, Moreno FH, et al. Edaphic controls on ecosystem-level carbon allocation in two contrasting Amazon forests. J Geophys Res Biogeosciences. 2014 Sep;119(9):1820-30. doi: 10.1002/jgrg.20182
- Pereira DN, Martins WBR, Andrade VMS, Oliveira FA. Influência da remoção de serapilheira no teor de fósforo e potássio na Amazônia Oriental. Rev Bras Ciências Agrárias - Brazilian J Agric Sci. 2017 Sep 27;12(3):380-5. doi: 10.5039/agraria.v12i3a5458
- Tapia-Coral SC, Luizão FJ, Wandelli E v. Macrofauna da liteira em sistemas agroflorestais sobre pastagens abandonadas na Amazônia Central. Acta Amaz. 1999;29(3):477-95. doi: 10.1002/jgrg.20182/abstract
- 61. Patharkar OR, Walker JC. Connections between abscission, dehiscence, pathogen defense, drought tolerance, and senescence. Plant Sci. 2019;284:25-9. doi: 10.1016/j.plantsci.2019.03.016
- 62. Cattanio JH, Anderson AB, Rombold JS, Nepstad DC. Phenology, litterfall, growth, and root biomass in a tidal floodplain forest in the Amazon estuary. Rev Bras Botânica. 2004;27(4):703-12. doi: 10.1590/S0100-84042004000400010
- 63. Rocha JIS, Magnago LFS, Piotto D. Litter production in successional forests of southern Bahia, Brazil. J Trop Ecol. 2022 Nov 28;38(6):377-85. doi: 10.1017/S0266467422000281
- 64. Guariguata MR, Ostertag R. Neotropical secondary forest succession: Changes in structural and functional characteristics. For Ecol Manage. 2001;148(1-3):185-206.
- 65. Silva WB, Périco E, Dalzochio MS, Santos M, Cajaiba RL. Are litterfall and litter decomposition processes indicators of forest regeneration in the neotropics? Insights from a case study in the Brazilian Amazon. For Ecol Manage. 2018 Dec;429(July):189-97. doi: 10.1016/j.foreco.2018.07.020
- 66. Gaui TD, Costa FRC, Coelho de Souza F, Amaral MRM, de Carvalho DC, Reis FQ, et al. Long-term effect of selective logging on floristic composition: A 25 year experiment in the Brazilian Amazon. For Ecol Manage. 2019;440(March):258-66. doi: 10.1016/j.foreco.2019.02.033
- 67. Liu W, Pei X, Peng S, Wang G, Smoak JM, Duan B. Litter inputs drive increases in topsoil organic carbon after scrub encroachment in an alpine grassland. Pedobiologia. 2021;85:150731. doi: 10.1016/j.pedobi.2021.150731
- 68. Zhu X, Zou X, Lu E, Deng Y, Luo Y, Chen H, et al. Litterfall biomass and nutrient cycling in karst and nearby non-karst forests in tropical China: A 10-year comparison. Science of The Total Environment. 2021;758:143619. doi: 10.1016/j.scitotenv.2020.143619
- 69. Markewitz D, Davidson E, Moutinho P, Nepstad D. Nutrient loss and redistribution after forest clearing on a highly weathered soil in Amazonia. Ecol Appl. 2004;14(4 SUPPL.):177-99. doi: 10.1890/01-6016
- 70. Peixoto KS, Marimon-Junior BH, Marimon BS, Elias F, de Farias J, Freitag R, et al. Unravelling ecosystem functions at the Amazonia-Cerrado transition: II. Carbon stocks and CO2 soil efflux in

cerradão forest undergoing ecological succession. Acta Oecologica. 2017 Jul;82:23-31. doi: 10.1016/j.actao.2017.05.005

- Zhu X, Jiang X, Singh AK, Zeng H, Chen C, Lu E, et al. Reduced litterfall and decomposition alters nutrient cycling following conversion of tropical natural forests to rubber plantations. Ecological Indicators. 2022;138:108819. doi: 10.1016/j.ecolind.2022.108819
- Asigbaase M, Dawoe E, Lomax BH, Sjogersten S. Temporal changes in litterfall and potential nutrient return in cocoa agroforestry systems under organic and conventional management, Ghana. Heliyon. 2021;7(10):e08051. doi: 10.1016/j.heliyon.2021.e08051
- 73. Davidson R, Gagnon D, Mauffette Y. Growth and mineral nutrition of the native trees Pollalesta discolor and the N-fixing Inga densiflora in relation to the soil properties of a degraded volcanic soil of the Ecuadorian Amazon. Plant Soil. 1999;208(1):135-47. doi: 10.1023/A:1004549216198
- Zhu X, Liu W, Chen H, Deng Y, Chen C, Zeng H. Effects of forest transition on litterfall, standing litter and related nutrient returns: Implications for forest management in tropical China. Geoderma. 2019;333(May 2018):123-34. doi: 10.1016/j.geoderma.2018.07.023
- 75. Xie K, Ren Y, Chen A, Yang C, Zheng Q, Chen J, et al. Plant nitrogen nutrition: The roles of arbuscular mycorrhizal fungi. J Plant Physiol. 2022;269:153591. doi: 10.1016/j.jplph.2021.153591
- Machado MR, Sampaio PDTB, Ferraz J, Camara R, Pereira MG. Nutrient retranslocation in forest species in the Brazilian Amazon. Acta Sci. 2016 Jan 1;38(1):93-101. doi: 10.4025/actasciagron.v38i1.26805
- 77. Corrêa RS, Schumacher MV, Momolli DR. Deposição de serapilheira e macronutrientes em povoamento de Eucalyptus dunnii Maiden sobre pastagem natural degradada no Bioma Pampa. Sci For. 2013;41(97):65-74.
- Hamer U, Potthast K, Burneo JI, Makeschin F. Nutrient stocks and phosphorus fractions in mountain soils of Southern Ecuador after conversion of forest to pasture. Biogeochemistry. 2013;112(1-3):495-510. doi: 10.1007/s10533-012-9742-z
- Han T, Ren H, Hui D, Wang J, Lu H, Liu Z. Light availability, soil phosphorus and different nitrogen forms negatively affect the functional diversity of subtropical forests. Glob Ecol Conserv. 2020;24:e01334. doi: 10.1016/j.gecco.2020.e01334